

PCME VIEW 160



Particulate

Measurement

System

Particulate CEM



- Optimised for monitoring particulate in stack sizes 2-10m
- Convenient, single point connection to stack without need for separate light absorber (beam dump) on far side of stack
- ProScatter[™] Backscatter technology increases depth of measurement volume into the stack
- Improved dust resolution (<10 mg/m³) compared to Opacity
- Automatic zero and span check features for high quality assurance





technology/applications

System Description

The **PCME VIEW 160** is suitable for measuring particulate emissions in medium to large diameter stacks (2-10m) on industrial and combustion processes. It provides a reliable alternative to traditional opacity instruments for monitoring both abatement plant failure and particulate concentrations. The analyser can also be used to measure dust concentrations below 10mg/m³ making it suitable for the highly abated emissions found after bagfilters as well as levels up to 300mg/m³. It is unaffected by changes in flue gas velocity associated with variable speed fans or plant load changes.

The **PCME VIEW 160** is conveniently mounted on one side of the stack and usually requires no light absorber or beam dump on the opposite side of the stack. The sensor itself is non-intrusive in the stack meaning that all critical optical components can be kept contamination free by simple air purging (instrument air or blower option).

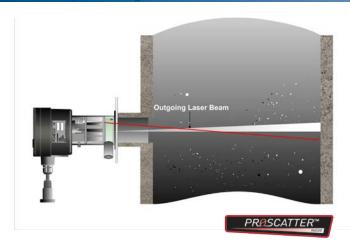
The **PCME VIEW 160** is provided as a sensor complete with its own power supply, display, keypad and user interface providing the convenience of local set-up and display.



Reliability and Contamination Resistance

The instrument is designed for long term reliable operation without the need for regular operator inspection or intervention. Any stray scattered light from the stack wall which would be the source of an instrument offset is eliminated by a 'field of view' which is optimised to measure well into the stack while being insensitive to signal from the far stack wall. The effects of ambient light are eliminated using a modulated laser source. Optical components are maintained clean by the use of an air purge which protects the optical surfaces from making direct contact with stack gas or particulate.

Principles of Operation



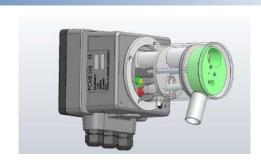
The **PCME VIEW 160** measures the amount of light scattered back from particles in the stack illuminated by a modulated laser. The instrument's *ProScatter*TM Backscatter technology means that the 'telescopic' detector field of view is critically controlled to eliminate stray scattering from the far inside stack wall. The low angle of measurement increases the effective penetration of the measurement volume into the stack (typically at least half way across stack) compared to 'higher angle' back scatter instruments which provide very small measurement volumes.

The instrument response is proportional to dust concentration for a given particle type and size and may be calibrated in mg/m³ by comparison to the results of a standard reference test (isokinetic test).

ProScatter™ Backscatter technology is able to resolve dust levels to below IOmg/m³ meaning that it may be installed in applications with emissions well below the resolution limit of traditional opacity instruments.

Self-checks for Compliance Measurement

The instrument includes an automatic zero and span check. A scattering body is automatically rotated into the laser path and the resultant scattered light signal is measured by the detector. Any deterioration caused by laser ageing, instrument drift or optics contamination is detected automatically, in effect providing both a span and contamination check result. The instrument can be manually audited with a set of independent reference materials (option) as part of periodic functionality and linearity tests.



Access to self-checks for maintenance



The instrument is provided with a convenient hinged enclosure which permits ease of access to the optical surfaces for cleaning if required. In addition, the zero and span elements can be checked for possible contamination.

product features

Typical Use and Applications

- Continuous PM measurement and emission limit monitoring in power plant/boiler applications
- Alternative to opacity in power plant and combustion applications where emissions are to be reported in mg/m³ (rather than Opacity)
- Monitoring performance of filter abatement plant operation in metals, minerals and chemical plant where stack size greater than 2m

Application note: for low dust (incineration) and/or smaller bagfilter applications, PCME's range of *ElectroDynamic*TM Probe Electrification and *ProScatter*TM Forward Scatter instruments should be considered since their application range covers both dust concentrations of 0.1 mg/m³ - 300mg/m³ and stack sizes of 0.5 m - 4 m.

Application Performance

Dust measurement range	10-300mg/m³ For dust levels <10mg/m³, consult PCME	
Stack diameter	2 - 10m For stack diameters <2m consult PCME	
Maximum stack temperature	250°C (standard)	
	400°C option	
Air purge requirement:	PCME supplied blower or suitably conditioned instrument air	
Flue gas restrictions:	Not for use if flue gas below dew point or for applications containing water droplets (wet scrubber)	
Ambient Air Temperature	-10°C to +55°C	
Stack connection	Hole pattern to suit DN80 PN10/PN16 or 3" 150lb ANSI (hole ID at least 88mm)	
Enclosure Size (mm)	184 W x 133 H x 105 D	
Power Supply	100 to 240 VAC (50/60Hz), 1A	

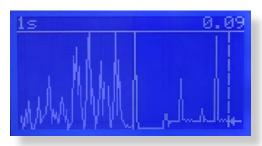


Production Specifications

Enclosure rating	IP65
Power requirements	100-240VAC 50/60Hz or 24VDC
Outputs (standard)	Isolated 4-20mA 2 independent alarm relays (SPST IA@24VDC)
Outputs (optional)	RS232 Modbus RTU RS485 Modbus RTU
Inputs	Plant stop signal
External LED x3	Power/sensor OK Warning and limit alarm Self check status
User set up	Via internal keypad and display (standard) or Via external keypad and externally viewable display as option or Via PC-ME Tools (PC software): requires RS232/485 connection - option

Bag Pulse Display Module

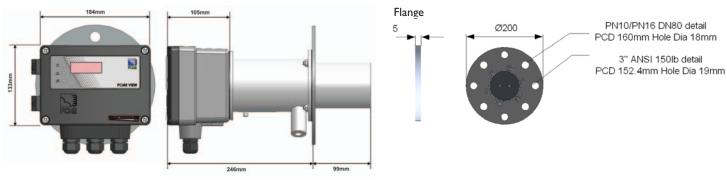
The **PCME VIEW 160** may be upgraded to provide Leak Locate capability by adding the optional Bag Pulse Display module. This enables plant operators to locate the position of failing bag rows in the dust collector, hence reducing bag replacement costs and minimising time diagnosing dust collector faults.



Pulse Display permits failing bag rows to be



Dimensions



(shown with optional external display)

Order Codes

PCME View 160 - 12 / A B C D E F G

Measurement Options

I	Stack Temperature	Up to 250°C Up to 400°C	Standard Option	250C 400C
2	Stack Diameter	2-4m 4-10m	Standard Option	2D 4D

Accessories

Air Purge Blower	Air purging required	PCME Blower recommended	ACCAIR-B
Bag Pulse Display Module	Optional accessory		BPDM

Sensor Features

Α	Automatic Self Checks	Auto Zero and Span	Standard	SPAN
В	Power Options	100-240VAC 24VDC	No Cost Option	AC 24DC
С	RS485 Data Output	Not included RS485 included	Standard Option	0 485
D	RS232 Data Output	Not included RS232 included	Standard Option	0 232
Е	External Connectors for RS232	Internal connector External connector	Standard Option	0 FLY
F	Keypad	Internal keypad External keypad	Standard Option	IK EK
G	Display	Internal Externally viewable	Standard Option	ID ED

G 250C SPAN 485 ED Example: SEN 160 AC ΙK

About PCME Ltd

As a progressive environmental Company, PCME specialises in particulate measurement for industrial processes. With a worldwide reputation for reliability, innovation and technological excellence, the Company produces equipment for concentration and mass monitoring for regulatory, environmental and process control requirements. A dedicated team of qualified application and sales engineers is always on hand and should be consulted in the selection and usage of the most suitable equipment for any particulate application.

> Passionate about **Particulate**

PCME Ltd Clearview Building 60 Edison Road St Ives Cambs UK PE27 3GH

Tel: +44 (0) I 480 468200 Fax: +44 (0) | 480 463400 E-mail: contact@pcme.com

www.pcme.com